KRUUSE | Suture



# KRUUSE Suture



## General Information

Introduction	4	
Article	6	
PGA/Catgut	10	
Suture display	11	
Packaging	12	
Pharmacopoeia	13	
Needles	14	
Suture range	16	
Indications of use	18	

### Sutures in Peel Pack

KRUUSE Sacryl Rapid	20	
KRUUSE Monofast	22	
KRUUSE Monofast Plus	26	
KRUUSE Sacryl	28	
KRUUSE Sacryl Plus	34	
KRUUSE PGA	36	
KRUUSE PD-X	38	
KRUUSE PD-X Plus	42	
KRUUSE Promilene	44	
KRUUSE Krupramid	48	
KRUUSE Nylon	50	
KRUUSE Silk	54	

### Sutures in Cassettes

KRUUSE PGA	56	
KRUUSE Krupramid	58	
KRUUSE Silk	60	
KRUUSE Dermafil	62	
KRUUSE Linen	64	
Needles	66	
Needle holders	69	

SUTURE | Introduction

For more information visit: www.kruuse.com



## **KRUUSE** Sutures

KRUUSE is proud to present our assortment of high quality sutures. We hope you will enjoy your suturing work with our new KRUUSE sutures.

The needles are high quality stainless steel and the manufacturer of suture and needles is known for excellent quality, and supply sutures and needles for 7 different human markets including Japan.

Both sutures and needles are manufactured to meet our high standard of inspection and control, as KRUUSE is committed to our "Code of Conduct".

This applies to Quality/Environmental/Occupational Health and Safety Policy - Code of Conduct.

Regarding quality and environment, KRUUSE aspires to use quality orientated and environmentally certified suppliers, or alternatively, suppliers that are otherwise able to substantiate implementation of environmental management systems or other environmental enhancing measures.

Code of conduct is valid for both supplier and sub-supplier if any.

# Enjoy your work with KRUUSE sutures!

# Key points from the Environmental Policy specify, among other things, that the supplier must:

- Aim to reduce over-packaging
- Aim to use recycled board for packaging
- Aim to ship all KRUUSE deliveries in joint consignments in order to promote efficient, fuel-saving transportation

# Regarding Occupational Health and Safety, KRUUSE Code of Conduct specifies, among other things, that our suppliers:

- Must on demand procure documentation for compliance with health and safety regulations and/or other relevant legislation
- Must aspire to ensure a healthy and safe working environment for his/her employees in terms of preventing accidents or circumstances that are detrimental to the health – caused by/in connection with/occurring during working hours or as a result of the work process/functions
- Are to respect that profiting from/exploitation of vulnerable groups such as children or illegal immigrants is unacceptable
- Must comply with (and act in accordance with) all international human rights conventions and standards on bans on employment of minors etc. – and for Denmark, according to Danish legislation standards on employment of minors to carry out certain tasks, not precluding employment carried out in countries outside Denmark – during manufacture of products delivered to KRUUSE.

All of the above specifications are part of our KRUUSE company policy – Code of Conduct and secure the end-user as well.



INTRODUCTION

LO

# Article from the Magazine KRUUSE InSight Clinic



Polyamid 6&66

Monofilament

Suture

Blue

50

Non-absorbable

Cat. No 152424 STERILE EO (2) KINAUSE

82017-01 1402S913

70 cm

cm

/8 C utting

66941

Our sutures have been extremely well received since our launch in 2012. Our responsiveness to add new combinations of sutures and needles on customer request is also very popular - in fact we already added 258 new combinations!

Rikke Jarlkvist Product Manager

# How would you like your sutures?

Suturing is part of daily life in all veterinary practices – and the quality of sutures and needles is of utmost importance to the veterinarian. It is important that the selection and quality of sutures and needles marketed by a veterinary company fully live up to all the demands of the veterinarians using the products. The best way to achieve this goal is effective teamwork between the veterinary company and their customers.

# In 2012, KRUUSE introduced their new suture range:

A complete range specifically tailored to the veterinary market and based on the wishes and requirements of KRUUSE's own customers, including key opinion leaders. The complete suture range has been extensively tested by a panel of KRUUSE's own customers: Over a two month period, a total of 1200 peel packs were tested by 56 vets in 13 countries – with excellent test results.



Based on feedback from their customers, KRUUSE was able to identify the specific wishes of veterinarians regarding sutures – and comply with these in the new KRUUSE range of sutures.

# All KRUUSE's customers agreed that an ideal suture should be:

- Of high and consistent quality
- Available at an affordable price
- Easy to work with

Interestingly, many customers also had specific wishes regarding user-friendliness:

- Package labelling should be clear and concise, making it easy to choose the correct suture and needle
- Packages should contain fewer individual peel packs than traditionally offered
- Website information, product catalogue and product charts should be clear and concise – more streamlined than traditional suture range information
- Practical suture displays should be available
- Very important that KRUUSE continually listens to customer wishes for new products

### SUTURE Article

Attention to detail is required in order to provide veterinary hospitals with the ideal suture - and at the same time, KRUUSE wanted their suture range to be user-friendly. The team behind KRUUSE sutures has worked hard to achieve these goals, so the final products in every respect live up to the requirements of their customers:

High quality: All KRUUSE sutures and needles are of very high and consistent quality. KRUUSE's suture manufacturer was chosen after conducting extensive market research. This manufacturer produces 1.3 million needles per month from very high quality stainless steel and 400,000 sterile suture peel packs per month. All products are produced under strict quality control. KRUUSE's suture manufacturer has produced sutures for the human market for more than 10 years and exports their sutures to countries such as Japan and the US – very difficult markets to get into.

**Competitively priced:** Even though KRUUSE sutures are of the highest quality, it has been possible to offer thefull range at very competitive prices – or, in the words of KRUUSE's customers: "Value for money". KRUUSE sutures are of comparable quality to the wellknown market leaders – at a lower price. **Easy to work with:** KRUUSE needles and sutures are of the highest quality. Where many other needles simply break if a strong force is applied, KRUUSE needles bend and then regain their original shape. KRUUSE sutures are available in a wide range of lengths and sizes in order to meet the wide variety of needs the customers have.

Package labelling: The name, size, length and colour of the suture as well as the type and size of the needle are clearly written on the label. Customers never have to guess exactly which type of suture the package or the peel pack contains – and it is not necessary to memorize a product code to identify and choose the correct product. Additionally, the image of the needle is shown as a 1:1 image (actual size), and the internationally known needle symbols are clearly indicated. Colour coding of the sutures follows the well-known international standards.

All KRUUSE sutures and needles are of very high and consistent quality

KRUUSE's suture manufacturer was chosen after conducting extensive market research Package size: One package contains 18 peel packs. This is an advantage for the customers compared with the larger package size traditionally marketed, where one package contains 36 peel packs. A smaller investment is tied up in a particular type of suture, and it enables the individual veterinary practice to have a wider range of suture types and sizes available.

Product information: It has been very important for KRUUSE, that everybody quickly and easily should be able to gain an overview of the suture range, and easily find practical and useful information in the catalogue and on the website regarding the individual sutures. This is the best way for KRUUSE's veterinary customers to obtain the knowledge that will help them choose the best suture for each case. Therefore, many hours of work have gone into the design and layout of the KRUUSE Suture Catalogue as well as several other useful tools, such as informative charts showing the suture range, needle range and indications for use of the various sutures.



 $\infty$ 



#### Suture displays

To make handling and usage of KRUUSE sutures as user-friendly as possible, KRUUSE has designed a practical display for the sutures in an attractive design and a choice of colours. It is intended to be used either as a wall mounted or table top display. The suture packages fit snugly into the display and it is easy for the user to get access to the individual peel packs through the end opening of the package. This display has to be seen to fully appreciate how much it will benefit the veterinary practice.

It has been very important for KRUUSE, that everybody quickly and easily should be able to gain an overview of the suture range, and easily find practical and useful information in the catalogue and onthe website regarding the individual sutures

#### Flexibility

KRUUSE has continued their collaboration with the veterinary profession in their ongoing effort to cover all suture needs of all veterinarians worldwide. When a customer indicates a need not yet filled by the current range - maybe a different length of an already existing suture or a different needle, KRUUSE is always willing to listen and ready to introduce additional products. An interesting fact is that when KRUUSE introduced their new suture range in 2012, it consisted of 165 catalogue numbers. Now the range consists of 423 catalogue numbers. The additional 258 products were initiated by customer requests, and the good news is that KRUUSE is able to get a new product ready for marketing in as little as 4 to 5 months. Truly an accomplishment that delights the customers.

#### Future plans

The enthusiastic team behind the success of the KRUUSE sutures has no plans to sit back, rest on their laurels and stop their innovation and expansion of the product range.

The team members already have new plans for product line expansions, and of course they continue to collaborate with their veterinary customers.

In other words, KRUUSE is continually working towards an even better and broader suture range in order to live up to both present and future wishes of veterinarians worldwide.

#### Lotte Davies DVM, MRCVS InsightPraxis





## PGA is replacing Catgut

#### Worldwide, we see a general tendency towards moving away from using biological sutures, especially catgut.

The reason for this is partly the difficulties in getting serosa of BSE-free proven countries, but more important is the fact that catgut tends to create more substantial tissue reactions than synthetic sutures with more or less identical characteristics when it comes to knot stability and absorption time.

Some countries, e.g. Australia, have during the last couple of years become stricter in terms of legislation on import and use of bovine serosa (catgut), and the tendency seems to spread worldwide.

In human medicine, catgut has been banned for many years, partly because of the BSE, but mainly because of the more pronounced incidences of inflammation and more severe tissue reactions when using the biological suture of serosa origin.

#### The European Commission, Food and Health Committee conclude and recommend:

- 1. The Committee considers that there are sufficient alternative products to catgut sutures, i.e. synthetic absorbable sutures made from polymers such as polyglycolic acid, that provide equal, or even better, clinical performance than the catgut. Apart from considerations of TSE, there is no difference between these two types of sutures with respect to matters of safety.
- 2. On the basis of the considerations in the above clause, generally there are no clinical indications for the preferred use of catgut. Moreover, scientifically there is no further need for catgut sutures. The Committee recognises that there has been a diminishing use of catgut sutures during the last decade and that this decrease is likely to continue.

The European Commission, Food and Health Committee quite clearly recommend not to use catgut in surgery at all!



SUTURE PGA/CATGUT

Use QR code to read more at

The European Commission, Food and Health Committee website

http://ec.europa.eu/health/scientific\_committees/emerging/opinions/scmpmd/scmp\_out05\_en.htm

#### Catgut

Catgut is manufactured from longitudinally slitting the submucosa of bovine intestine, twisting the ribbons and joining them in wet condition. As the intestines have a certain length, they are subsequently bounded together causing a less uniform appearance of the suture (knots along the suture). Catgut being an absorbable suture is preserved in alcohol to prevent absorption. Both the gut itself and the alcohol cause severe tissue reactions, when used in vivo.

#### PGA

PGA is a synthetic and manufactured suture. For this reason, it is easier to produce a completely uniform suture, which is superior to catgut. PGA is a braided suture, appearing soft and flexible when handling it. The suture is coated to achieve easy-knot tying and smooth passage through tissue. PGA gives much less tissue reaction and inflammation in comparison to catgut.

#### Catgut

- Excellent knot stability
- Less suture consistency
- Severe tissue reaction
- Tendency to snap/break

#### PGA

- Good knot stability
- Completely uniform suture appearance
- Minimal tissue reaction
- Strong and reliable suture



## **KRUUSE** Suture Display

We aim to make handling and usage of our KRUUSE sutures as user friendly as possible. We have therefore designed a practical display for the KRUUSE sutures.

The suture display has an attractive design that fits into most clinics and hospitals. It is intended to be used either as a table top rack or it can be wall mounted in your clinic. Mobile vets may choose to have the display in their practice vehicle.

Furthermore you have the possibility to expand the display either in height or length by adding another display section.

Please notice that we have designed the display with a slight protuberance/rise at the front. This ensures stable and accurate placement of the suture dispenser box during handling.

#### Enjoy your work with KRUUSE sutures and display!





Cat. No 150901 - Transparent

## **KRUUSE Suturing Pads**

Pratice your suturing techinques at the Suturing Pad.



Cat. No 152197

## Packaging

#### Package labelling

- 1) Product name
- 2) Chemical composition and suture description
- 3) Suture size
- 4) Needle characteristics and symbol
- 5) Suture length
- 6) Catalogue number
- 7) Sterilization method, (2) = do not re-sterilize and use again
- 8) Expiry date: year and month
- 9) Batch number
- 10)Storage temperature



6

(7

KRUUŞÉ Sacryl 2018-10 15115883 Polyglactine 910 Synthetic Multifilament Absorbable Suture Violet CA 5 Cat. No 152582 STERILE ED 2 (5) (2 (8) (9)

 $(\widehat{1})$ 

(2)

(10)

(5

8

## Pharmacopoeia

#### American and European Pharmacopoeia

The European Pharmacopoeia (EP) uses the metric system for classifying suture size, whereas the American Pharmacopoeia classifies sutures in USP. In the chart below you will find both USP and EP as well as the suture diameter range in mm.

American Pharmacopoeia USP	European Pharmacopoeia EP	Suture diameter
Absorbable and non-absorbable sutures	Absorbable and non-absorbable sutures	mm range
USP size	EP/metric size	mm
8-0	0.4	0.04-0.049
7-0	0.5	0.05-0.069
6-0	0.7	0.07-0.099
5-0	1	0.1-0.149
4-0	1.5	0.15-0.199
3-0	2	0.2-0.249
2-0	3	0.25-0.349
0	3.5	0.35-0.399
1	4	0.4-0.499
2	5	0.5-0.599
3+4	6	0.6-0.699
5	7	0.7-0.799
6	8	0.8-0.899
7	9	0.9-0.999
8	10	1.0-1.099



## **KRUUSE Suture Needles**

Our needles have been vastly improved in terms of sharpness, and they are now 20% sharper than conventional needles.

#### Innovative surface grinding technology

Advanced treatment of the needle tip and innovative surface grinding technology have improved the sharpness by approximately 20% compared to conventional needles. The penetration force is significantly reduced, even after repeated use.

The markedly decreased penetration force minimizes the risk of tissue trauma during suturing.

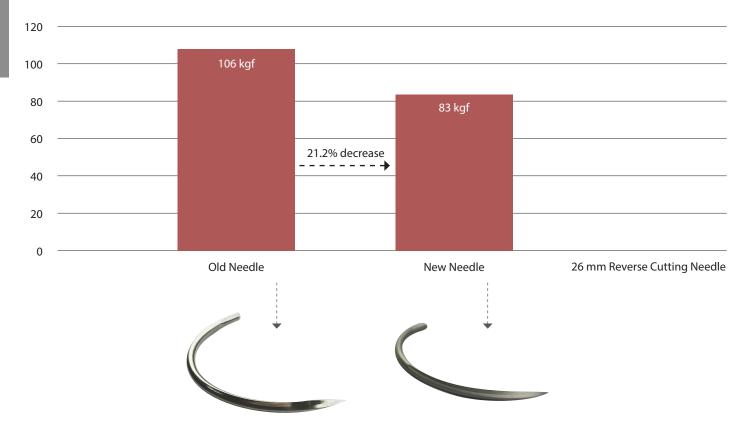
#### Surface lustre/shine

The surface treatment of the suture needle has been changed, and the metallic lustre diminishes the reflection of light to effectively reduce eye fatigue.

By making the needle less reflective, surgical errors can be reduced during microscopic and laparoscopic surgery.

## Penetration Resistance Decrease

#### Kilogram force



## **Needles**

All needles are high guality stainless steel. We recommend use of needles with welded suture to minimize wound trauma due to double thread.

#### Needle shape

The shape of the needle is either 3/8 circle, 1/2 circle, compound curve or straight. Most of our ½ circle needles are round bodied and most of the 3/8 circle needles are reverse cutting.

#### Micropoint spatula needle

This type of needle is a special needle for ophthalmic surgery. The needle is flat and thin and has an extremely sharp cutting edge, which makes it suitable for penetration between the layers of scleral or corneal tissue.

#### Reverse cutting needle

Reverse cutting needles have a triangular shape in cross section, with the apex cutting edge on the outside of the needle. These features facilitate tissue penetration.

#### Conventional cutting needle

The conventional cutting needle has a triangular shape in cross section, and it cuts with the inner curve of the needle.

#### Trocar point needle

All KRUUSE trocar point needles are straight. The trocar point has a very sharp tip, and this type of needle is often used in the skin.

#### Round bodied needles

Round bodied needles are commonly used in soft tissue where separation of tissue fibers is preferred, rather than cutting the fibers apart. This would be preferable when suturing e.g. intestine, where the tissue closes tightly around the suture after passage of the needle.

#### Round bodied taperpoint needle

Taperpoint is the most common tip of round bodied needles. The taperpoint provides easy and tissue-preserving penetration by the needle.

#### Round -bodied taperpoint extra needles

This round bodied taper point needle differs slightly from other round bodied needles, as the cross section is oval instead of round. The outermost part of the tip (less than 0.5 mm) is drilled on three sides, i.e. working with this type of needle is a matter of preference, as it may appear to be sharper than traditional round-bodied taper point needle.

#### Round bodied tapercut needle

A round bodied needle with a cutting point; this needle gives good and easy penetration in tough tissues with little tissue trauma.



NEEDLES



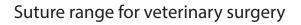
◬

Straight

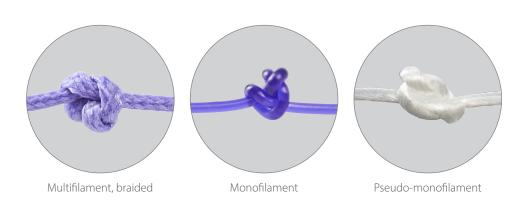












Remain	ing tensile strength in <sup>o</sup>				
1 week	2 weeks	3 weeks	4 weeks	Complete mass absorption	Packaging
50% (9 days)		0% (17-21 Days)		45 days	Peel pack
60 %	25 %		0 %	90-120 days	Peel pack
60 %	25 %		0 %	90-120 days	Peel pack
	70 %	50 % (6-0 and larger) 40 % (7-0 and smaller)	25 %	56-63 days	Peel pack
	70 %	50 %	25 %	56-63 days	Peel pack
	83 %	52 %	20 %	60-90 days	Peel pack/cassette
	75 %	60 %		180-210 days	Peel pack
	75 %	60 %		180-210 days	Peel pack

Peel pack
Peel pack/cassette
Peel pack
Peel pack/cassette
Cassette
Cassette

Indications	KRUUSE Sacryl Rapid	KRUUSE Monofast	KRUUSE Monofast Plus	KRUUSE Sacryl	KRUUSE Sacryl Plus	KRUUSE PGA
Abdominal wall				1		1
Cardivascular surgery						
Conjunctiva	1			$\checkmark$		
Dental/Oral cavity	1	1	<i>✓</i>			
Episiotomies	1					
Fascia				$\checkmark$	1	1
GI surgery		$\checkmark$	1	(🗸)	(🖌)	(🗸)
Gynaecology				$\checkmark$	1	1
Hernias						
Intracutaneous		$\checkmark$	1			
Joint capsulas				$\checkmark$	1	1
Ligaments						
Ligation				$\checkmark$	1	1
Muscles				$\checkmark$	<i>✓</i>	1
Neuro surgery						
Ophtalmic surgery				$\checkmark$		1
Orthopaedics						
Skin closure						
Subcutaneous		$\checkmark$	1	$\checkmark$	1	1
Tendon repair				$\checkmark$	1	1
Urological surgery		$\checkmark$	1			
Uterus				$\checkmark$	1	1
Vascular surgery						

KRUUSE	KRUUSE	KRUUSE	KRUUSE	KRUUSE	KRUUSE	KRUUSE
PD-X	Promilene	Krupramid	Nylon	Silk	Dermafil	Linen
$\checkmark$						
	1	1	1	1		
1						
$\checkmark$						
1						
$\checkmark$						$\checkmark$
$\checkmark$						
1						
$\checkmark$						
1						
	$\checkmark$	$\checkmark$	1	1		
			1	1		
$\checkmark$	$\checkmark$	1	1			
	1	1	1		1	
1						
$\checkmark$						
1						
	$\checkmark$	$\checkmark$	$\checkmark$			



## **KRUUSE** Sacryl Rapid

Multifilament, braided: For secure knot tying, high flexibility and easy handling

**Coated:** For easy knot tying and smooth passage through tissue **Irradiation:** By gamma irradiation to accommodate rapid absorption

Absorbable: By hydrolysis

KRUUSE Sacryl Rapid is a braided and coated multifilament synthetic suture composed of Polyglactin 910.

KRUUSE Sacryl Rapid meets all the requirements established by the European Pharmacopoeia (EP) and the United States Pharmacopoeia (USP) for Synthetic Absorbable Surgical Sutures.

Due to the rapid loss of its breaking strength KRUUSE Sacryl Rapid should not be used where extended approximation of tissue under stress is required, such as cardiovascular tissue or muscle, or where wound support beyond 7 days is required.

The characteristics of rapid loss of strength are achieved by use of gamma irradiation.

#### Absorption: Absorbable:

- Complete mass absorption in approximately 45 days
- Absorption by hydrolysis

#### Chemical composition:

 KRUUSE Sacryl Rapid is composed of Polyglactin 910 (copolymer of 90% Glycolide and 10% L-lactide)

#### Tensile Strength:

- 55 % remains after 5 days
- 0 % remains after 10-14 days
- Complete mass absorption in approximately 45 days

#### Colour:

Undyed

#### Indications:

KRUUSE Sacryl Rapid is suitable for use in soft tissue approximation where short term wound support and rapid absorption of the suture is indicated, including:

- Superficial skin closure, both subcuticular and cuticular
- Suturing of conjunctiva in ophthalmic surgery
- Suturing of oral cavity mucosa
- Episiotomies

#### Contraindications:

- Where longer or permanent support is required
- Range:
- USP 5-0 to 2-0
- EP 1 to 3

#### Sterilization method:

EO

#### Packing:

Boxes of 18 peel packs







# KRUUSE Sacryl Rapid

Shape of needle	Needle length mm	USP	EP	Length in cm	Suture colour	Number per box	Cat. No
3/8 circle, reverse cutting	11	5-0	1	45	Undyed	18	152356
	11	4-0	1.5	45	Undyed	18	152358
11 mm	13	5-0	1	45	Undyed	18	152359
11 mm	19	5-0	1	45	Undyed	18	152352
19 mm	19	4-0	1.5	45	Undyed	18	152351
24 mm	19	3-0	2	70	Undyed	18	152354
26 mm	24	3-0	2	70	Undyed	18	152350
	26	2-0	3	70	Undyed	18	152357
3/8 circle, conventional cutting	16	4-0	1.5	70	Undyed	18	152353
16 mm	16	3-0	2	70	Undyed	18	152355
1/2 circle, round bodied, taperpoint	11	4-0	1.5	70	Undyed	18	152349



SACRYL RAPID 21



## **KRUUSE** Monofast

Monofilament: For smooth passage through tissue and high tissue compatibility Synthetic: Minimal tissue reaction

Absorbable: By hydrolysis

KRUUSE Monofast is a monofilament, synthetic suture with a smooth surface that gives minimal tissue reaction and decreased incidence of infection and trauma.

KRUUSE Monofast meets all the requirements established by the European Pharmacopoeia (EP) for Synthetic Absorbable Monofilament Surgical Sutures.

#### Absorption: Absorbable:

- Complete mass absorption in approximately 90-120 days
- Absorption by hydrolysis

#### Chemical composition:

 Monofast is fast absorbable synthetic monofilament suture material composed of Polyglycolide-poly (e-caprolactone) copolymer (PGCL).

#### Tensile Strength:

- 60 % remains after 7 days
- 25 % remains after 14 days
- 0 % remains after 28 days
- Complete mass absorption in approximately 90-120 days

#### Colour:

Violet and undyed

#### Indications:

KRUUSE Monofast is commonly used in soft tissues and ligation where absorbable sutures are indicated, including:

- Subcutaneous or intracutaneous suturing
- GI-surgery
- Urological surgery
- Suturing of oral cavity mucosa

#### Contraindications:

Where prolonged support from suturing is required

#### Range:

- USP 6-0 to 1
- EP 0.7 to 4

#### Sterilization method:

- EO
- Packing:
- Boxes of 18 peel packs







## **KRUUSE** Monofast

Shape of needle	Needle length mm	USP	EP	Length in cm	Suture colour	Number per box	Cat. No
3/8 circle, reverse cutting	11	6-0	0.7	45	Undyed	18	152829
4	13	5-0	1	45	Undyed	18	152237
	13	5-0	1	45	Violet	18	152238
	13	5-0	1	70	Violet	18	152239
•	13	4-0	1.5	45	Undyed	18	152235
11 mm	13	4-0	1.5	45	Violet	18	152240
13 mm	16	5-0	1	70	Violet	18	152513
16 mm	16	4-0	1.5	45	Violet	18	152241
19 mm	16	4-0	1.5	45	Undyed	18	152216
24 mm	19	4-0	1.5	45	Undyed	18	152233
26 mm	19	4-0	1.5	70	Undyed	18	152234
30 mm	19	4-0	1.5	70	Violet	18	152242
36 mm	19	4-0	1.5	90	Violet	18	152217
	19	3-0	2	45	Undyed	18	152229
	19	3-0	2	45	Violet	18	152246
	19	3-0	2	70	Undyed	18	152230
	19	3-0	2	70	Violet	18	152243
	19	3-0	2	90	Violet	18	152518
	24	3-0	2	70	Undyed	18	152231
	24	3-0	2	70	Violet	18	152247
	24	3-0	2	90	Violet	18	152218
	24	2-0	3	70	Undyed	18	152226
	24	2-0	3	70	Violet	18	152244
	24	2-0	3	90	Violet	18	152219
	26	3-0	2	70	Violet	18	152228
	26	2-0	3	70	Undyed	18	152211
	26	2-0	3	70	Violet	18	152225
	26	0	3.5	70	Violet	18	152220
	30	0	3.5	70	Violet	18	152222
	36	1	4	70	Violet	18	152223

## **KRUUSE** Monofast

Shape of needle	Needle length mm	USP	EP	Length in cm	Suture colour	Number per box	Cat. No
1/2 circle, reverse cutting	36	2-0	3	90	Violet	18	152771
×	36	0	3.5	90	Violet	18	152511
36 mm	36	1	4	90	Violet	18	152512
48 mm	48	2-0	3	90	Violet	18	152510
Compound curve, round bodied, tapercut	13	5-0	1	45	Violet	18	152514
13 mm	13	5-0	1	45	Undyed	18	152236
3/8 circle, round bodied, taperpoint	16	4-0	1.5	70	Violet	18	152101
1/2 circle, round bodied, taperpoint	17	4-0	1.5	70	Violet	18	152248
17 mm	24	4-0	1.5	70	Violet	18	152232
24 mm	26	2-0	3	70	Violet	18	152224
26 mm	26	3-0	2	70	Violet	18	152227
30 mm	30	0	3.5	70	Violet	18	152221
36 mm	36	1	4	70	Violet	18	152245
70 mm Not size 1:1	70	1	4	90	Violet	18	152828
1/2 circle, taperpoint extra	17	3-0	2	70	Violet	18	152213
	22	4-0	1.5	70	Violet	18	152102
17 mm	22	3-0	2	70	Violet	18	152100
22 mm	26	3-0	2	70	Violet	18	152215
26 mm	26	2-0	3	70	Violet	18	152212
3/8 circle, round bodied, tapercut	13	4-0	1.5	45	Violet	18	152515
1/2 circle, round bodied, tapercut	17	5-0	1	70	Violet	18	152517
17 mm	17	4-0	1.5	70	Violet	18	152516
	26	3-0	2	70	Undyed	18	152214
26 mm	26	3-0	2	70	Violet	18	152519
70 mm Not size 1:1	70	1	4	150	Violet	18	152770

# KRUUSE Suture in Race Track Solution and with Improved Needle

KRUUSE now offers an assortment of sutures in the popular race track solution. For the race track solution, the suture itself is wound in the figure of a race track course, thus the name. The benefit is minimal suture memory. A suture with a high memory will spring back to its original position and consequently, most surgeons prefer suture with as little suture memory as possible. Monofilament sutures generally have more memory than multifilament sutures. KRUUSE Race Track Suture also offers an exclusive appearance. The needle is nicely presented in the plastic card and very easy to grab with your needle holder and withdraw from the retainer.







## KRUUSE Monofast - Race Track

Shape of needle	Needle length mm	USP	EP	Length in cm	Suture colour	Number per box	Cat. No
3/8 circle, reverse cutting	19	4-0	1.5	70	Violet	15	152820
	19	3-0	2	70	Violet	15	152821
	19	3-0	2	70	Undyed	15	152822
19 mm	24	3-0	2	70	Undyed	15	152823
24 mm	26	3-0	2	70	Violet	15	152824
26 mm	26	2-0	3	70	Violet	15	152825
1/2 circle, round bodied, taperpoint	26	3-0	2	70	Violet	15	152826
	26	2-0	3	70	Violet	15	152827



## KRUUSE Monofast Plus

Monofilament: For smooth passage through tissue and high tissue compatibility

Synthetic: Minimal tissue reaction

Antibacterial: To reduce incidence of infection, oedema and pain Absorbable: By hydrolysis

KRUUSE Monofast Plus is an antibacterial, monofilament, synthetic suture and that contains Chlorhexidine diacetate. It has a smooth surface that gives minimal tissue reaction and decreased incidence of infection and trauma.

Chlorhexidine diacetate is the antibacterial component.

KRUUSE Monofast Plus, being an absorbable suture, should not be used where extended approximation of tissue under stress or tension is required and in patients with known allergic reactions to Chlorhexidine diacetate.

KRUUSE Monofast Plus tested in vitro creates a zone of inhibition against the most common surgical site pathogens including Staphylococcus aureus.

#### Absorption: Absorbable:

- Complete mass absorption in approximately 90-120 days
- Absorption by hydrolysis

#### Chemical composition:

 Monofast is fast absorbable synthetic monofilament suture material composed of Polyglycolide-poly (e-caprolactone) copolymer (PGCL).

#### Tensile Strength:

- 60 % remains after 7 days
- 25 % remains after 14 days
- 0 % remains after 28 days
- Complete mass absorption in approximately 90-120 days

#### Colour:

Violet

#### Indications:

KRUUSE Monofast is commonly used in soft tissues and ligation where absorbable sutures are indicated, including:

- Subcutaneous or intracutaneous suturing
- Gl-surgery
- Urological surgery
- Suturing of oral cavity mucosa

#### Contraindications:

Where prolonged support from suturing is required

#### Range:

- USP 5-0 to 0
- EP 1 to 3.5

#### Sterilization method:

EO

#### Packing:

Boxes of 18 peel packs



#### **KRUUSE** Monofast Plus

Shape of needle	Needle length mm	USP	EP	Length in cm	Suture colour	Number per box	Cat. No
3/8 circle, reverse cutting	13	5-0	1	70	Violet	18	152752
	19	5-0	1	70	Violet	18	152753
	13	4-0	1.5	70	Violet	18	152755
13 mm	19	4-0	1.5	70	Violet	18	152756
24 mm	19	3-0	2	70	Violet	18	152760
	24	3-0	2	70	Violet	18	152761
	24	2-0	3	70	Violet	18	152766
/2 circle, round bodied, taperpoint	17	5-0	1	70	Violet	18	152754
	17	4-0	1.5	70	Violet	18	152757
$\odot$	22	4-0	1.5	70	Violet	18	152758
17 mm	26	4-0	1.5	70	Violet	18	152759
22 mm	17	3-0	2	70	Violet	18	152763
26 mm	22	3-0	2	70	Violet	18	152764
30 mm	26	3-0	2	70	Violet	18	152765
36 mm	22	2-0	3	70	Violet	18	152768
	26	2-0	3	70	Violet	18	152769
	36	2-0	3	70	Violet	18	152772
	30	0	3.5	70	Violet	18	152773
Straight cutting	60	3-0	2	70	Violet	18	152762
Not size 1:1	60	2-0	3	70	Violet	18	152767



Multifilament, braided: For secure knot tying and easy handling Synthetic: Minimal tissue reaction

**Coated:** For easy knot tying and smooth passage through tissue **Absorbable:** By hydrolysis

KRUUSE Sacryl is a braided and coated multifilament synthetic suture composed of Polyglactine 910.

Polyglactine 910 sutures are the most widely used braided and coated synthetic absorbable sutures in the world. On account of its superior properties, this suture has replaced catgut sutures in most applications.

In use, KRUUSE Sacryl was found to be non-antigenic, eliciting only mild tissue reactivity during the absorption process.

#### Absorption: Absorbable:

- Complete mass absorption in approximately 56-63 days
- Absorption by hydrolysis

#### Chemical composition:

 KRUUSE Sacryl is composed of Polyglactine 910 (co-polymer of 90% Glycolide and 10% L-lactide)

#### Tensile Strength:

- 70 % remains after 14 days
- 50 % remains after 21 days (6-0 and larger)
- 40 % remains after 21 days (7-0 and smaller)
- 25 % remains after 28 days
- Complete mass absorption in approximately 56-63 days

#### Colour:

Violet and undyed

#### Indications:

KRUUSE Sacryl sutures are indicated for soft tissue approximation and ligation, where absorbable sutures are indicated, including:

- Suturing of subcutaneous tissue
- Fascia
- Joint capsules
- Muscles
- Uterus and GI-surgery
- Vascular surgery
- Ophthalmic surgery

#### Contraindications:

■ Where permanent support is required

#### Range:

- USP 8-0 to 2
- EP 0.4 to 5

#### Sterilization method:

EO

#### Packing:

Boxes of 18 peel packs



Shape of needle	Needle length mm	USP	EP	Length in cm	Suture colour	Number per box	Cat. No
3/8 circle, micropoint spatula	6.5	8-0	0.4	30	Violet	18	152314
6.5 mm 6.5 mm	6.5 Double	8-0	0.4	30	Violet	18	152589
3/8 circle, reverse cutting	11	6-0	0.7	45	Undyed	18	152551
	13	6-0	0.7	45	Undyed	18	152550
	13	6-0	0.7	45	Violet	18	152313
	13	4-0	1.5	45	Violet	18	152900
▼ /	16	6-0	0.7	45	Violet	18	152315
11 mm	16	6-0	0.7	70	Violet	18	152312
13 mm	16 19	5-0 5-0	1	45	Violet Violet	18	152310 152309
	19	4-0	1.5	45	Violet	18	152553
16 mm	19	4-0	1.5	70	Violet	18	152303
19 mm	19	3-0	2	45	Violet	18	152300
	19	3-0	2	70	Violet	18	152297
22 mm	22	6-0	0.7	45	Violet	18	152311
24 mm	22	5-0	1	45	Violet	18	152308
	24	4-0	1.5	70	Violet	18	152304
26 mm	24	4-0	1.5	90	Violet	18	152906
30 mm	24	3-0	2	70	Violet	18	152296
	24	3-0	2	90	Violet	18	152903
36 mm	24	2-0	3	70	Violet	18	152290
	24	2-0	3	90	Violet	18	152901
	26	2-0	3	70	Undyed	18	152565
80 mm	30	3-0	2	70	Violet	18	152301
Not size 1:1	30	2-0	3	70	Violet	18	152294
	30	0	3.5	70	Violet	18	152280
	36 36	4-0 2-0	1.5 3	45	Violet Violet	18	152306 152587
	36	1	4	70	Violet	18	152387
	80	2	5	140	Violet	18	152586
1/2 circle, reverse cutting	24	3-0	2	70	Violet	18	152559
	30	2-0	3	70	Violet	18	152318
	36	2-0	3	70	Violet	18	152295
24 mm	36	0	3.5	70	Violet	18	152283
30 mm	40	0	3.5	70	Violet	18	152284
36 mm	48	0	3.5	90	Violet	18	152285
	48	1	4	90	Violet	18	152288
40 mm	48	2	5	90	Violet	18	152289
48 mm	48	3+4	6	90	Violet	18	152908

	Needle						
Shape of needle	length mm	USP		Length in cm	Suture colour	Number per box	Cat. No
3/8 circle, conventional cutting	16	5-0	1	70	Violet	18	152552
	16	4-0	1.5	70	Violet	18	152555
16 mm	16	3-0	2	70	Violet	18	152561
	19	3-0	2	70	Undyed	18	152576
19 mm	26	3-0	2	70	Undyed	18	152560
26 mm	26	2-0	3	70	Undyed	18	152564
3/8 circle, round bodied, taperpoint	9	6-0	0.7	30	Violet	18	152575
9 mm	13	4-0	1.5	70	Violet	18	152573
13 mm 16 mm	16	4-0	1.5	45	Violet	18	152577
80 mm Not size 1:1	80	2	5	140	Violet	18	152585
1/2 circle, round bodied, taperpoint	22	3-0	2	70	Violet	18	152298
,	22	3-0	2	90	Violet	18	152904
	24	4-0	1.5	70	Violet	18	152305
$\odot$	24	4-0	1.5	90	Violet	18	152907
	26	3-0	2	70	Violet	18	152299
22 mm	26	2-0	3	70	Violet	18	152291
	26	2-0	3	90	Violet	18	152902
24 mm	30	2-0	3	70	Violet	18	152322
	30	0	3.5	70	Violet	18	152281
26 mm	36	2-0	3	45	Violet	18	152293
30 mm	36	2-0	3	70	Violet	18	152317
	36	0	3.5	70	Violet	18	152323
36 mm	36	1	4	70	Violet	18	152287
40 mm	40	1	4	90	Violet	18	152324
40 mm	48	0	3.5	90	Violet	18	152909
48 mm	48	2	5	90	Violet	18	152316
	65	1	4	90	Violet	18	152526
65 mm	65	2	5	90	Violet	18	152527
ווווו כס	65	2	5	120-loop	Violet	18	152321
1/2 circle, taperpoint extra	13	6-0	0.7	30	Undyed	18	152571
0	17	5-0	1	70	Violet	18	152572
	17	4-0	1.5	70	Violet	18	152557
13 mm	19	4-0	1.5	70	Violet	18	152554
17 mm	30	3-0	2	70	Violet	18	152563
19 mm 30 mm	30	2-0	3	70	Violet	18	152566
36 mm	36	2-0	3	70	Violet	18	152567

Shape of needle	Needle length mm	USP	EP	Length in cm	Suture colour	Number per box	Cat. No
3/8 circle, round bodied, tapercut	16	5-0	1	70	Violet	18	152588
	16	4-0	1.5	70	Undyed	18	152556
16 mm	16	3-0	2	70	Undyed	18	152562
19 mm	19	4-0	2	70	Violet	18	152905
1/2 circle, round bodied, tapercut	13	6-0	0.7	45	Violet	18	152579
	13	5-0	1	45	Violet	18	152580
	17	5-0	1	70	Violet	18	152584
$(\mathbf{v})$	17	4-0	1.5	70	Violet	18	152583
13 mm	17	3-0	2	45	Violet	18	152581
17 mm	19	2-0	3	70	Violet	18	152582
19 mm	26	3-0	2	70	Violet	18	152558
26 mm	26	2-0	3	70	Violet	18	152326
30 mm	30	2-0	3	70	Violet	18	152327
	30	0	3.5	70	Violet	18	152569
36 mm	30	1	4	90	Violet	18	152570
40 mm	36	2-0	3	70	Violet	18	152568
	36	2-0	3	90	Violet	18	152574
65 mm	36	0	3.5	70	Violet	18	152328
	40	2-0	3	70	Undyed	18	152319
	40	0	3.5	70	Undyed	18	152320
	40	1	4	90	Violet	18	152329
	65	1	4	90	Violet	18	152524
	65	2	5	90	Violet	18	152525
	65	2	5	120-loop	Violet	18	152325

# KRUUSE Sacryl without needle

USP	EP	Length in cm	Suture colour	Number per box	Cat. No
4-0	1.5	150	Violet	18	152370
3-0	2	150	Violet	18	152371
2-0	3	150	Violet	18	152372
0	3.5	150	Violet	18	152373
1	4	150	Violet	18	152374
2	5	150	Violet	18	152375

# KRUUSE Sacryl - Race Track

Shape of needle	Needle length mm	USP	EP	Length in cm	Suture colour	Number per box	Cat. No
3/8 circle, reverse cutting	19	3-0	2	70	Violet	15	152800
	24	3-0	2	70	Violet	15	152801
19 mm	24	2-0	3	70	Violet	15	152802
24 mm	30	2-0	3	70	Violet	15	152803
30 mm	30	0	3.5	70	Violet	15	152804
1/2 circle, reverse cutting	36	0	3.5	70	Violet	15	152805
1/2 circle, round bodied, taperpoint	26	3-0	2	70	Violet	15	152806
26 mm	26	2-0	3	70	Violet	15	152807







## **KRUUSE Sacryl Plus**

Multifilament, braided: For secure knot tying and easy handling Synthetic: Minimal tissue reaction

**Coated:** For easy knot tying and smooth passage through tissue **Antibacterial:** To reduce incidence of infection, oedema and pain **Absorbable:** By hydrolysis

KRUUSE Sacryl Plus is an antibacterial, absorbable, synthetic, braided and coated suture containing Chlorhexidine diacetate. Chlorhexidine diacetate is the antibacterial component.

KRUUSE Sacryl Plus, being an absorbable suture, should not be used where extended approximation of tissue under stress or tension is required and in patients with known allergic reactions to Chlorhexidine diacetate.

KRUUSE Sacryl Plus tested in vitro creates a zone of inhibition against the most common surgical site pathogens including Staphylococcus aureus.

#### Absorption: Absorbable:

- Complete mass absorption in approximately 56-63 days
- Absorption by hydrolysis

#### Chemical composition:

 KRUUSE Sacryl is composed of Polyglactin 910 (copolymer of 90% Glycolide and 10% L-lactide)

#### Tensile Strength:

- 70 % remains after 14 days
- 50 % remains after 21 days
- 25 % remains after 28 days
- Complete mass absorption in approximately 56-63 days

#### Colour:

Violet and undyed

#### Indications:

KRUUSE Sacryl sutures are indicated for soft tissue approximation and ligation, where absorbable sutures are indicated, including:

- Suturing of subcutaneous tissue
- Fascia
- Joint capsules
- Muscles
- Uterus and GI-surgery
- Vascular surgery

#### Contraindications:

Where permanent support is required

#### Range:

- USP 5-0 to 2
- EP 1 to 5

#### Sterilization method:

EO

#### Packing:

Boxes of 18 peel packs



# **KRUUSE** Sacryl Plus

Shape of needle	Needle length mm	USP	EP	Length in cm	Suture colour	Number per box	Cat. No
3/8 circle, reverse cutting	19	5-0	1	45	Undyed	18	152339
	19	4-0	1.5	45	Undyed	18	152338
	19	4-0	1.5	70	Violet	18	152336
19 mm 24 mm	19	3-0	2	70	Violet	18	152333
30 mm	19	2-0	3	70	Violet	18	152340
36 mm	24	3-0	2	70	Undyed	18	152337
48 mm	24	3-0	2	70	Violet	18	152334
	24	2-0	3	70	Violet	18	152331
	30	3-0	2	70	Violet	18	152335
	30	2-0	3	70	Violet	18	152332
	30	0	3.5	70	Violet	18	152330
	36	1	4	90	Violet	18	152341
	48	2	5	90	Violet	18	152342
1/2 circle, reverse cutting	36	0	3.5	70	Violet	18	152345
36 mm	36	1	4	70	Violet	18	152346
1/2 circle, round bodied, tapercut	26	3-0	2	70	Violet	18	152343
26 mm	26	2-0	3	70	Violet	18	152344



## **KRUUSE PGA**

Multifilament, braided: For secure knot tying and easy handling Synthetic: Minimal tissue reaction

**Coated:** For easy knot tying and smooth passage through tissue **Absorbable:** By hydrolysis

KRUUSE PGA is an absorbable, synthetic, braided and coated suture.

PGA is a synthetic absorbable suture based on Polyglycolic acid. PGA sutures, coated with polycaprolactone and calcium stearate, are inert, non-antigenic and non-pyrogenic.

PGA complies with the requirements of USP and EP, is extremely soft and smooth and has a high knot security.

#### Absorption: Absorbable:

- Complete mass absorption in approximately 60-90 days
- Absorption by hydrolysis

#### Chemical composition:

 KRUUSE PGA is composed of Polyglycolic acid coated with polycaprolactone and calcium stearate

#### Tensile Strength:

- 83 % remains after 14 days
- 52 % remains after 21 days
- Complete mass absorption in approximately 60-90 days

#### Colour:

Violet

#### Indications:

KRUUSE PGA sutures are indicated for soft tissue approximation and ligation, where absorbable sutures are indicated, including:

- Suturing of subcutaneous tissueFascia/abdominal wall closure
- Fascia/abdominal wall clos
   Muscles
- Muscles
- Gynaecology
- Gl-surgery
- Ophthalmic surgery

#### Contraindications:

Where permanent support is required

#### Range:

- USP 4-0 to 6
- EP 1.5 to 8

#### Sterilization method:

EO

#### Packing:

- Boxes of 18 peel packs
- Cassettes



### KRUUSE PGA

Shape of needle	Needle length mm	USP	EP	Length in cm	Suture colour	Number per box	Cat. No
3/8 circle, reverse cutting	19	4-0	1.5	70	Violet	18	152415
	24	4-0	1.5	70	Violet	18	152408
	26	3-0	2	70	Violet	18	152406
	26	2-0	3	70	Violet	18	152404
24 mm	30	0	3.5	70	Violet	18	152401
26 mm	30	0	3.5	90	Violet	18	152412
30 mm	30	1	4	90	Violet	18	152413
	36	2-0	3	70	Violet	18	152522
36 mm	36	1	4	70	Violet	18	152402
39 mm	36	2	5	90	Violet	18	152414
48 mm	39	0	3.5	90	Violet	18	152521
	48	2	5	90	Violet	18	152520
1/2 circle, round bodied, taperpoint	19	4-0	1.5	70	Violet	18	152416
	24	4-0	1.5	70	Violet	18	152407
	26	3-0	2	70	Violet	18	152405
24 mm	26	2-0	3	70	Violet	18	152403
26 mm	30	0	3.5	70	Violet	18	152400
30 mm	30	0	3.5	90	Violet	18	152409
36 mm	30	1	4	90	Violet	18	152410
65 mm	36	2	5	90	Violet	18	152411
	65	5	7	150	Violet	18	152742
76 mm	65	6	8	150	Violet	18	152743
Not size 1:1	76	3+4	6	150	Violet	18	152744
1/2 circle, round bodied, tapercut	48	6	8	150	Violet	18	152523
€ 48 mm	65	5	7	150	Violet	18	152528
65 mm	65	6	8	150	Violet	18	152529



### **KRUUSE PD-X**

**Monofilament:** For smooth passage through tissue and high tissue compatibility

Synthetic: Minimal tissue reaction

Absorbable: By hydrolysis

KRUUSE PD-X is a monofilament synthetic suture with a smooth surface that gives minimal tissue reaction and decreased incidence of infection and trauma.

KRUUSE PD-X meets all the requirements established by the European Pharmacopoeia (EP) and the US Pharmacopoeia (USP) for Synthetic Absorbable Monofilament Surgical Sutures.

#### Absorption: Absorbable:

- Complete mass absorption in approximately 180-210 days
- Absorption by hydrolysis

#### Chemical composition:

 KRUUSE PD-X is a slowly absorbable synthetic monofilament suture, and the material is composed of Polydioxanone (PDO)

#### Tensile Strength:

- 75 % remains after 14 days
- 60 % remains after 28 days
- Complete mass absorption in approximately 180-210 days

#### Colour:

Violet

#### Indications:

KRUUSE PD-X is commonly used in soft tissues and ligation where absorbable sutures are indicated, including:

- Abdominal wall closure
- Gl-surgery
- Fascia and ligaments
- Tendon repair
- Hernias
- Orthopaedics
- Vascular surgery

#### Contraindications:

■ Where permanent support is required

#### Range:

- USP 7-0 to 2
- EP 0.5 to 5

#### Sterilization method:

EO

#### Packing:

Boxes of 18 peel packs







### **KRUUSE PD-X**

Shape of needle	Needle length mm	USP	EP	Length in cm	Suture colour	Number per box	Cat. No
3/8 circle, micropoint spatula	13	5-0	1	45	Violet	18	152268
3/8 circle, reverse cutting	9	7-0	0.5	45	Violet	18	152598
	9	6-0	0.7	45	Violet	18	152597
	13	5-0	1	45	Violet	18	152269
	19	4-0	1.5	70	Violet	18	152267
9 mm	19	3-0	2	70	Violet	18	152265
19 mm	24	4-0	1.5	70	Violet	18	152595
24 mm	26	3-0	2	45	Violet	18	152591
26 mm	26	3-0	2	70	Violet	18	152260
30 mm	26	2-0	3	70	Violet	18	152255
36 mm	30	0	3.5	70	Violet	18	152250
	36	1	4	70	Violet	18	152253
70 mm Not size 1:1	70	2-0	3	70	Violet	18	152817
1/2 circle, reverse cutting	36	2-0	3	70	Violet	18	152259
	36	0	3.5	70	Violet	18	152252
30 mm	36	1	4	70	Violet	18	152270
40 mm	40	2	5	70	Violet	18	152254
48 mm	48	3+4	6	90	Violet	18	152709
3/8 circle, conventional cutting	26	3-0	2	70	Violet	18	152249
26 mm	36	2-0	3	70	Violet	18	152279
Straight, trocar point	45	0	3.5	45	Violet	18	152276
	45	1	4	45	Violet	18	152277
	45	2	5	45	Violet	18	152278

www.kruuse.com

### **KRUUSE PD-X**

Shape of needle	Needle length mm	USP	EP	Length in cm	Suture colour	Number per box	Cat. No
1/2 circle, round bodied, taperpoint	17	3-0	2	70	Violet	18	152258
	19	4-0	1.5	45	Violet	18	152272
0	24	4-0	1.5	70	Violet	18	152266
	24	4-0	1.5	90	Violet	18	152818
17 mm	26	3-0	2	70	Violet	18	152263
19 mm	26	3-0	2	90	Violet	18	152816
24 mm	26	2-0	3	70	Violet	18	152256
26 mm	26	2-0	3	90	Violet	18	152815
30 mm	26	0	3.5	70	Violet	18	152274
36 mm	30	3-0	2	70	Violet	18	152264
40 mm	30	0	3.5	70	Violet	18	152251
70 mm	36	1	4	70	Violet	18	152273
Not size 1:1	40	2-0	3	70	Violet	18	152261
	70	1	4	90	Violet	18	152599
1/2 circle, taperpoint extra	19	3-0	2	70	Violet	18	152590
19 mm 30 mm	30	2-0	3	70	Violet	18	152592
1/2 circle, round bodied, tapercut	26	3-0	2	70	Violet	18	152262
	26	2-0	3	70	Violet	18	152257
	30	0	3.5	70	Violet	18	152271
26 mm	30	1	4	70	Violet	18	152596
30 mm	36	2-0	3	70	Violet	18	152593
36 mm 40 mm	36	0	3.5	70	Violet	18	152594
40 mm	40	0	3.5	90	Violet	18	152275

PD-X | 40

www.kruuse.com

### KRUUSE PD-X - Race Track

Shape of needle	Needle length mm	USP	EP	Length in cm	Suture colour	Number per box	Cat. No
3/8 circle, reverse cutting	19	3-0	2	70	Violet	15	152810
19 mm	26	3-0	2	70	Violet	15	152811
26 mm	26	2-0	3	70	Violet	15	152812
1/2 circle, round bodied, taperpoint	26	3-0	2	70	Violet	15	152813
	26	2-0	3	70	Violet	15	152814







### **KRUUSE PD-X Plus**

**Monofilament:** For smooth passage through tissue and high tissue compatibility

Synthetic: Minimal tissue reaction

Antibacterial: To reduce incidence of infection, oedema and pain Absorbable: By hydrolysis

KRUUSE PD-X Plus is an antibacterial, absorbable, monofilament synthetic suture with a smooth surface that gives minimal tissue reaction. Chlorhexidine diacetate is the antibacterial component.

KRUUSE PD-X Plus, being an absorbable suture, should not be used where extended approximation of tissue under stress or tension is required and in patients with known allergic reactions to Chlorhexidine diacetate.

KRUUSE PD-X Plus tested in vitro creates a zone of inhibition against the most common surgical site pathogens including Staphylococcus aureus.

#### Absorption: Absorbable:

- Complete mass absorption in approximately 180-210 days
- Absorption by hydrolysis

#### Chemical composition:

 KRUUSE PD-X Plus is a slowly absorbable synthetic monofilament suture, and the material is composed of Polydioxanone (PDO)

#### Tensile Strength:

- 75 % remains after 14 days
- 60 % remains after 28 days
- Complete mass absorption in approximately 180-210 days

#### Colour:

Violet

#### Indications:

KRUUSE PD-X Plus is commonly used in soft tissues and ligation where absorbable sutures are indicated, including:

- Abdominal wall closure
- Gl-surgery
- Fascia and ligaments
- Tendon repair
- Hernias
- Orthopaedics
- Vascular surgery

#### Contraindications:

■ Where permanent support is required

#### Range:

- USP 3-0 to 1
- EP 2 to 4

#### Sterilization method:

#### EO

#### Packing:

Boxes of 18 peel packs

Shape of needle	Needle length mm	USP	EP	Length in cm	Suture colour	Number per box	Cat. No
3/8 circle, reverse cutting	24	3-0	2	70	Violet	18	152715
24 mm	24	2-0	3	70	Violet	18	152716
1/2 circle, reverse cutting	36	2-0	3	70	Violet	18	152712
· · /	36	0	3.5	70	Violet	18	152713
36 mm	36	1	4	70	Violet	18	152714
1/2 circle, round bodied, taperpoint	26	3-0	2	70	Violet	18	152717
26 mm	26	2-0	3	70	Violet	18	152718
1/2 circle, round bodied tapercut	26	3-0	2	70	Violet	18	152710
26 mm	26	2-0	3	70	Violet	18	152711





### KRUUSE Promilene

PROMILENE | 44

**Monofilament:** For smooth passage through tissue and high tissue compatibility

Synthetic: For minimal tissue reaction

Non-absorbable: Provides permanent tensile strength

KRUUSE Promilene sutures are coloured blue for easy identification during surgery. The monofilament and synthetic properties of the suture give a smooth surface, minimal tissue reaction and decreased incidence of infection and trauma. The suture is resistant to repeated bending.

#### Absorption:

Non-absorbable

#### Chemical composition:

 KRUUSE Promilene is composed of an isotactic crystalline stereoisomer of polypropylene, a polymer of propylene

#### Colour:

Blue and Pink Fluorescence

#### Indications:

KRUUSE Promilene is commonly used in soft tissue approximation and ligation where a permanent support is needed. Areas of use include:

- Skin closure
- Ophthalmic surgery
- Vascular and cardiovascular surgery
- Neurosurgery

#### Range:

- USP 6-0 to 2
- EP 0.7 to 5

#### Sterilization method:


EO EO

#### Packing:

Boxes of 18 peel packs







### **KRUUSE** Promilene

Shape of needle	Needle length mm	USP	EP	Length in cm	Suture colour	Number per box	Cat. No
3/8 circle, reverse cutting	19	4-0	1.5	45	Blue	18	152368
l m	19	3-0	2	45	Blue	18	152366
	24	4-0	1.5	70	Blue	18	152367
	24	4-0	1.5	70	Pink Fluorescence	18	152790
19 mm	26	3-0	2	70	Blue	18	152364
24 mm	26	3-0	2	70	Pink Fluorescence	18	152791
26 mm	26	2-0	3	70	Blue	18	152362
30 mm	26	2-0	3	70	Pink Fluorescence	18	152546
Some	30	3-0	2	70	Blue	18	152365
36 mm	30	0	3.5	70	Blue	18	152360
48 mm	30	0	3.5	70	Pink Fluorescence	18	152547
	36	2-0	3	70	Blue	18	152363
	36	1	4	70	Blue	18	152361
	36	1	4	70	Pink Fluorescence	18	152548
	48	2	5	90	Blue	18	152369
	48	2	5	90	Pink Fluorescence	18	152549
1/2 circle, reverse cutting	26	2-0	3	70	Blue	18	152536
30 mm	40	0	3.5	100	Blue	18	152535
36 mm 40 mm	48	1	4	100	Blue	18	152540
Compound curve, reverse cutting	30	2-0	3	70	Blue	18	152933
	30	1	4	70	Blue	18	152932
30 mm 36 mm Not size 1:1	36	1	4	90	Blue	18	152930
Straight, trocar point	45	2-0	3	45	Blue	18	152530
	45	0	3.5	45	Blue	18	152531
45 mm	45	1	4	45	Blue	18	152532
	45	2	5	45	Blue	18	152533
75 mm Not size 1:1	75	3-0	2	100	Blue	18	152931

### **KRUUSE** Promilene

Shape of needle	Needle length mm	USP	EP	Length in cm	Suture colour	Number per box	Cat. No
1/2 circle, round bodied, tapercut	30	2-0	3	90	Blue	18	152541
30 mm 45 mm	45	1	4	100	Blue	18	152534
1/2 circle, round bodied, tapercut - double needle	17	4-0	1.5	90	Blue	18	152539
	17	3-0	2	90	Blue	18	152538
17 mm	17	2-0	3	90	Blue	18	152537

## KRUUSE Promilene - Race Track

Shape of needle	Needle length mm	USP	EP	Length in cm	Suture colour	Number per box	Cat. No
3/8 circle, reverse cutting	19	3-0	2	45	Blue	15	152851
	24	4-0	1.5	70	Blue	15	152850
19 mm	26	3-0	2	70	Blue	15	152852
24 mm 26 mm	26	2-0	3	70	Blue	15	152853
1/2 circle, round bodied, taperpoint	9	6-0	0.7	70	Blue	6	152542
$\odot$	13	4-0	1.5	70	Blue	6	152544
9 mm	17	5-0	1	70	Blue	6	152543
17 mm	17	4-0	1.5	70	Blue	6	152545





### **KRUUSE** Krupramid

**Pseudo-monofilament:** For smooth passage through tissue, high tissue compatibility and excellent handling properties **Synthetic:** Minimal tissue reaction

Non-absorbable: Provides permanent tensile strength

KRUUSE Krupramid sutures have a twisted structure and are unique in that they are made of many fine inner nylon fibers which are enclosed in a smooth nylon outer shell. As a result, KRUUSE Krupramid sutures feel smooth like monofilament sutures but they tie better, with fewer knots, and stay tied even with short tag ends. KRUUSE Krupramid is very strong and has excellent handling properties and knot security. It gives permanent tissue support with high flexibility.

#### Absorption:

Non-absorbable

#### Chemical composition:

 KRUUSE Krupramid is composed of synthetic Polyamide 6.6 strands enclosed in a polyamide 6 sheet

#### Colour:

White and black

#### Indications:

KRUUSE Krupramid is commonly used in soft tissue approximation and ligation where permanent support is needed. Areas of use include:

- Skin closure
- Ophthalmic surgery
- Vascular and cardiovascular surgery
- Neurosurgery

#### Range:

- USP 4-0 to 1
- EP 1.5 to 4

#### Sterilization method:

EO

#### Packing:

- Boxes of 18 peel packs
- Cassettes







48

## KRUUSE Krupramid

Shape of needle	Needle length mm	USP	EP	Length in cm	Suture colour	Number per box	Cat. No
3/8 circle, reverse cutting	19	4-0	1.5	70	Black	18	152750
	19	3-0	2	45	Black	18	152399
	24	3-0	2	45	Black	18	152398
19 mm	24	3-0	2	70	Black	18	152385
24 mm	24	2-0	3	45	Black	18	152395
26 mm 30 mm	24	2-0	3	70	Black	18	152386
39 mm	26	3-0	2	70	White	18	152392
	26	2-0	3	70	White	18	152391
	30	3-0	2	45	Black	18	152397
	30	2-0	3	45	Black	18	152394
	30	0	3.5	70	White	18	152390
	30	2	5	90	White	18	152751
	39	3-0	2	70	Black	18	152396
	39	2-0	3	70	Black	18	152393
	39	0	3.5	70	Black	18	152389
	39	1	4	70	Black	18	152388
	39	1	4	90	White	18	152387
Ski-shape, trocar point	75	3+4	6	150	White	18	152749



### **KRUUSE** Nylon

**Monofilament:** For smooth passage through tissue and high tissue compatibility

Synthetic: Minimal tissue reaction

Non-absorbable: Provides permanent tensile strength

KRUUSE Nylon sutures are coloured blue for easy identification during surgery. The monofilament and synthetic properties of the suture give a smooth surface, minimal tissue reaction and decreased incidence of infection and trauma.

KRUUSE Nylon suture is quite pliable and does not support bacterial growth due to the smooth surface. The elasticity of KRUUSE Nylon suture makes it useful in retention and skin closure.

#### Absorption:

Non-absorbable

#### Chemical composition:

• KRUUSE Nylon monofilament suture is made of monofilament polyamide 6&66 by extruding a strong uniform strand.

#### Colour:

Blue

#### Indications:

KRUUSE Nylon is commonly used in soft tissue approximation and ligation where permanent support is needed. Areas of use include:

Skin closure

- Ophthalmic surgery
- Vascular and cardiovascular surgery
- Neurosurgery

#### Range:

- USP 5-0 to 2
- EP 1 to 5

#### Sterilization method:

EO

#### Packing:

Boxes of 18 peel packs







50

## **KRUUSE** Nylon

Channe of use alle	Needle	LICD	50	Longeth in our	Cutumo estarem	Number new bear	Cot No.
Shape of needle	length mm	USP	EP	Length in cm	Suture colour	Number per box	Cat. No
3/8 circle, reverse cutting	13	5-0	1	45	Blue	18	152033
4	19	5-0	1	45	Blue	18	152417
	19	4-0	1.5	45	Blue	18	152030
	19	3-0	2	45	Blue	18	152031
	19	3-0	2	70	Blue	18	152507
	24	4-0	1.5	70	Blue	18	152425
13 mm 19 mm	24	3-0	2	70	Blue	18	152508
	24	0	3.5	70	Blue	18	152420
24 mm	26	3-0	2	70	Blue	18	152424
26 mm	26	2-0	3	70	Blue	18	152423
30 mm	30	2-0	3	90	Blue	18	152429
36 mm	30	0	3.5	70	Blue	18	152421
	36	1	4	70	Blue	18	152422
39 mm	39	2-0	3	70	Blue	18	152418
45 mm	45	2-0	3	90	Blue	18	152032
1/2 circle, reverse cutting	40	0	3.5	90	Blue	18	152426
40 mm 48 mm	48	1	4	90	Blue	18	152427
3/8 circle, conventional cutting	90	1	4	100	Blue	18	152730
	90	2	5	90	Blue	18	152428
90 mm Not size 1:1	90	2	5	200	Blue	18	152731
Straight, cutting							
Not size 1:1	55	2-0	3	90	Blue	18	152419
1/2 circle, round bodied, taperpoint	48	2	5	90	Blue	18	152509

## KRUUSE Nylon - Race Track

Shape of needle	Needle length mm	USP	EP	Length in cm	Suture colour	Number per box	Cat. No
3/8 circle, reverse cutting	26	3-0	2	70	Blue	15	152840
26 mm	26	2-0	3	70	Blue	15	152841







NYLON 52

www.kruuse.com





### **KRUUSE Silk**

Multifilament, braided: For secure knot tying and easy handling Coated (wax): For easy knot tying and smooth passage through tissue

Non-absorbable: Provides permanent tensile strength

KRUUSE Silk is a natural, braided and coated suture. As silk is a natural fiber, more tissue reaction can be expected using this type of suture compared to synthetic sutures.

Natural silk contains two glycoproteins: Fibroin and sericin. Sericin can cause an immune response and is removed from KRUUSE Silk.

#### Absorption:

Non-absorbable

#### Chemical composition:

 KRUUSE Silk is composed of 100% fibroin (Sericin, which can cause an immune response, is removed)

#### Colour:

Black

#### Indications:

KRUUSE Silk sutures are indicated for soft tissue approximation and ligation, where permanent support is indicated, including:

- Ophthalmic surgery
- Vascular and cardiovascular surgery
- Neurosurgery
- Dental surgery
- Ligation

#### Contraindications:

 Where a minimum of tissue reaction/foreign body reaction is required

#### Range:

- USP 4-0 to 0
- EP 1.5 to 3.5

#### Sterilization method:

EO

#### Packing:

- Boxes of 18 peel packs
- Cassettes



### KRUUSE Silk

Shape of needle	Needle length mm	USP	EP	Length in cm	Suture colour	Number per box	Cat. No
3/8 circle, reverse cutting	9	4-0	1.5	70	Black	18	152384
	16	3-0	2	45	Black	18	152379
9 mm	24	4-0	1.5	70	Black	18	152383
16 mm 24 mm	26	3-0	2	70	Black	18	152382
26 mm	26	2-0	3	70	Black	18	152381
30 mm	30	0	3.5	70	Black	18	152380



Cat. No 150901 - Display



### **KRUUSE PGA**

PGA

Multifilament, braided: For secure knot tying and easy handling Synthetic: Minimal tissue reaction

**Coated:** For easy knot tying and smooth passage through tissue **Absorbable:** By hydrolysis

KRUUSE PGA is an absorbable, synthetic, braided and coated suture.

PGA is a synthetic absorbable suture based on Polyglycolic acid. PGA sutures, coated with polycaprolactone and calcium stearate, are inert, non-antigenic and non-pyrogenic.

PGA complies with the requirements of USP and EP, is extremely soft and smooth and has a high knot security.

#### Absorption: Absorbable

- Complete mass absorption in approximately 60-90 days
- Absorption by hydrolysis

#### Chemical composition:

 KRUUSE PGA is composed of Polyglycolic acid coated with polycaprolactone and calcium stearate

#### Tensile Strength:

- 83 % remains after 14 days
- 52 % remains after 21 days
- Complete mass absorption in approximately 60-90 days

#### Colour:

Violet

#### Indications:

KRUUSE PGA sutures are indicated for soft tissue approximation and ligation, where absorbable sutures are indicated, including:

- Suturing of subcutaneous tissue
- Fascia/abdominal wall closure
- Muscles
- Gynaecology
- Gl-surgery
- Ophthalmic surgery

#### Contraindications:

Where permanent support is required

#### Range:

- USP 3-0 to 6
- EP 2 to 8

#### Sterilization method:

EO

#### Packing:

- Boxes of 18 peel packs
- Cassettes



### KRUUSE PGA

USP	EP	Length in m	Suture colour	Cat. No
3-0	2	15	Violet	152495
2-0	3	15	Violet	152493
0	3.5	15	Violet	152490
1	4	15	Violet	152491
2	5	15	Violet	152492
3+4	6	15	Violet	152494
5	7	15	Violet	152496
6	8	15	Violet	152497

NB. Expires 3 month after opening of foil pouch



### **KRUUSE** Krupramid

**Pseudo-monofilament:** For smooth passage through tissue, high tissue compatibility and excellent handling properties **Synthetic:** Minimal tissue reaction

Non-absorbable: Provides permanent tensile strength

KRUUSE Krupramid sutures have a twisted structure and are unique in that they are made of many fine inner nylon fibers which are enclosed in a smooth nylon outer shell. As a result, KRUUSE Krupramid sutures feel smooth like monofilament sutures but they tie better, with fewer knots, and stay tied even with short tag ends. KRUUSE Krupramid is very strong and has excellent handling properties and knot security. It gives permanent tissue support with high flexibility.

#### Absorption:

Non-absorbable

#### Chemical composition:

KRUUSE Krupramid is composed of synthetic Polyamide
 6.6 strands enclosed in a polyamide 6 sheet

#### Colour:

White

#### Indications:

KRUUSE Krupramid is commonly used in soft tissue approximation and ligation where permanent support is needed. Areas of use include:

- Skin closure
- Ophthalmic surgery
- Vascular and cardiovascular surgery
- Neurosurgery

#### Range:

- USP 3-0 to 6
- EP 2 to 8

#### Sterilization method:

EO

#### Packing:

- Boxes of 18 peel packs
- Cassettes



20

## KRUUSE Krupramid

USP	EP	Length in m	Suture colour	Cat. No
3-0	2	100	White	152485
2-0	3	100	White	152483
0	3.5	100	White	152480
1	4	100	White	152481
2	5	75	White	152482
3+4	6	50	White	152484
5	7	50	White	152486
6	8	50	White	152487



### **KRUUSE Silk**

Multifilament, braided: For secure knot tying and easy handling Coated (wax): For easy knot tying and smooth passage through tissue

Non-absorbable: Provides permanent tensile strength

KRUUSE Silk is a natural, braided and coated suture. As silk is a natural fiber, more tissue reaction can be expected using this type of suture compared to synthetic sutures.

Natural silk contains two glycoproteins: Fibroin and sericin. Sericin can cause an immune response and is removed from KRUUSE Silk.

#### Absorption:

Non-absorbable

#### Chemical composition:

 KRUUSE Silk is composed of 100% fibroin (Sericin, which can cause an immune response, is removed)

#### Colour:

Black

#### Indications:

KRUUSE Silk sutures are indicated for soft tissue approximation and ligation, where permanent support is indicated, including:

- Ophthalmic surgery
- Vascular and cardiovascular surgery
- Neurosurgery
- Dental surgery
- Ligation

#### Contraindications:

 Where a minimum of tissue reaction/foreign body reaction is required

#### Range:

- USP 3-0 to 5
- EP 2 to 7

#### Sterilization method:

### EO

#### Packing:

- Boxes of 18 peel packs
- Cassettes



### KRUUSE Silk

USP	EP	Length in m	Suture colour	Cat. No
3-0	2	100	Black	152475
2-0	3	100	Black	152473
0	3.5	100	Black	152470
1	4	100	Black	152471
2	5	100	Black	152472
3+4	б	50	Black	152474
5	7	50	Black	152476



### **KRUUSE** Dermafil

62

Multifilament, braided: For secure knot tying, high flexibility and easy handling

Synthetic: Minimal tissue reaction

**Coated:** For easy knot tying and smooth passage through tissue **Non-absorbable:** Provides permanent tensile strength

KRUUSE Dermafil is a braided and coated multifilament synthetic suture composed of polyester. It is coloured green for easy identification during surgery.

Braided polyester is extremely strong providing long term tissue support. It is soft and pliable providing excellent knot security. KRUUSE Dermafil is biologically inert, eliciting only minimal tissue reaction.

#### Absorption:

Non-absorbable

#### Chemical composition:

 KRUUSE Dermafil is composed of polyester and coated with silicone

#### Colour:

Green

#### Indications:

KRUUSE Dermafil is commonly used in soft tissue approximation and ligation where permanent support is needed. Areas of use include:

Skin closure

- Ophthalmic surgery
- Neurosurgery

#### Range:

■ USP 4-0 to 3+4

■ EP 1.5 to 6

#### Sterilization method:

EO

#### Packing:

Cassettes



### **KRUUSE** Dermafil

USP	EP	Length in m	Suture colour	Cat. No
4-0	1.5	100	Green	152500
3-0	2	100	Green	152501
2-0	3	100	Green	152502
0	3.5	100	Green	152503
1	4	100	Green	152504
2	5	75	Green	152505
3+4	6	50	Green	152506



### **KRUUSE** Linen

Multifilament, braided: For secure knot tying, high flexibility and easy handling

**Coated:** For easy knot tying and smooth passage through tissue Non-absorbable

KRUUSE Linen is a braided and coated multifilament,

non-absorbable suture based on cellulose and is derived from twisted long staple flax.

KRUUSE Linen is packaged dry, but gains a substantial and immediate increase in strength if wetted before use. It possesses a higher tissue reactivity and greater capillarity than cotton. One of the greatest assets of linen is its low extensibility and thus ability to hold a tight knot.

#### Absorption:

Non-absorbable

#### Chemical composition:

 KRUUSE Linen sutures are based on cellulose and derived from twisted long staple flax

#### Colour:

Whitish brown

#### Indications:

KRUUSE Linen is commonly used in soft tissue approximation and ligation where a permanent support is needed. Areas of use include:

- GI-anastomosis
- Hernia
- Tonsillectomies

#### Range:

- USP 3+4
- EP 6

#### Sterilization method:

EO

#### Packing:

Cassettes



### **KRUUSE** Linen

USP	EP	Length in m	Suture colour	Cat. No
3+4	6	50	White	152460



### Cassette holder





Cat. No 150900

LINEN 65

### KRUUSE Suture Needles - Regular Eye, 10/pk

Stainless steel suture needles in supreme quality regarding both strength and sharpness. Cutting needle is the preferred needle type when suturing in more fibrous tissues like the skin, whereas most surgeons prefer the round bodied needle when suturing soft tissues like intestines and bladder.



Regular eye

Cat. No	Shape	Length, mm	Symbol
152600	3/8 circle, reverse cutting	17 mm	
152601	3/8 circle, reverse cutting	21 mm	
152602	3/8 circle, reverse cutting	25 mm	
152603	3/8 circle, reverse cutting	29 mm	1
152604	3/8 circle, reverse cutting	41 mm	3/8 Circle
152605	3/8 circle, reverse cutting	49 mm	3/8 Circle
152606	3/8 circle, reverse cutting	61 mm	
152607	3/8 circle, reverse cutting	89 mm (diam 1.1 mm)	
152608	3/8 circle, reverse cutting	89 mm (diam 1.6 mm)	
152620	½ circle, reverse cutting	41mm	
152621	½ circle, reverse cutting	49 mm	
152622	½ circle, reverse cutting	69 mm	1/2 Circle
152663	3/8 circle, conventional cutting	19 mm	
152664	3/8 circle, conventional cutting	25 mm	<u></u> .
152665	3/8 circle, conventional cutting	29 mm	
152666	3/8 circle, conventional cutting	39 mm	3/8 Circle
152667	3/8 circle, conventional cutting	65 mm	
152668	3/8 circle, conventional cutting	89 mm	
152661	½ circle, conventional cutting	25 mm	
152662	14 circle convertional autting	20	
152662	½ circle, conventional cutting	39 mm	
153637	Churciaba Cutting	(0,	
152627	Straight, Cutting	60 mm	
152628	Straight, Cutting	90 mm	Straight
			/

## KRUUSE Suture Needles - Regular Eye, 10/pk



Regular eye

/ Cat. No	Shape	Length, mm	Symbol
152625	3/8 Circle, Round Body, Taper point	28 mm	
152626	3/8 Circle, Round Body, Taper point	69 mm	3/8 Circle
152610	1/2 Circle, Round Body, Taper point	23 mm	
152611	1/2 Circle, Round Body, Taper point	28 mm	
152612	1/2 Circle, Round Body, Taper point	38 mm	
152613	1/2 Circle, Round Body, Taper point	48 mm	1/2 Circle
152614	1/2 Circle, Round Body, Taper point	53 mm	
152615	1/2 Circle, Round Body, Taper point	68 mm	
152617	⅓ Circle, Round Body, Taper cut	23 mm	1/2 Circle

### KRUUSE Suture Needles - Spring Eye, 10/pk

Stainless steel suture needles in supreme quality regarding both strength and sharpness. Cutting needle is the preferred needle type when suturing in more fibrous tissues like the skin, whereas most surgeons prefer the round bodied needle when suturing soft tissues like intestines and bladder.



Spring eye

				spring eye
	Cat. No	Shape	Length, mm	Symbol
	152630	3/8 circle, reverse cutting	17 mm	
68	152631	3/8 circle, reverse cutting	21 mm	
_	152632	3/8 circle, reverse cutting	25 mm	
LES	152633	3/8 circle, reverse cutting	29 mm	Λ
EED	152634	3/8 circle, reverse cutting	41 mm	3/8 Circle
SPRING EYE NEEDLES	152635	3/8 circle, reverse cutting	45 mm	3/8 Circle
ы С	152636	3/8 circle, reverse cutting	49 mm	
RIN	152637	3/8 circle, reverse cutting	61 mm	
SP	152638	3/8 circle, reverse cutting	89 mm	
	152646	½ circle, reverse cutting	29 mm	
	152647	1/2 circle, reverse cutting	41 mm	
	152648	1/2 circle, reverse cutting	69 mm	1/2 Circle
	152660	Straight, cutting	75 mm	Straight
	152640	3/8 circle, round bodied, taperpoint	18 mm	
	152641	3/8 circle, round bodied, taperpoint	23 mm	
	152642	3/8 circle, round bodied, taperpoint	28 mm	3/8 Circle
	152650	½ circle, round bodied, taperpoint	23 mm	
	152651	½ circle, round bodied, taperpoint	28 mm	
	152652	½ circle, round bodied, taperpoint	38 mm	1/2 Circle
	152653	½ circle, round bodied, taperpoint	48 mm	1/2 Circle
	152654	½ circle, Round Bodied, Taperpoint	53 mm	
	152657	½ circle, round bodied, tapercut	23 mm	1/2 Circle

www.kruuse.com

### Needle holder

#### Mathieu

#### German top quality with tungsten carbide inserts, stainless steel:

- 151723 Needle holder Mathieu 14 cm, tungsten
- 151726 Needle holder Mathieu 17 cm, tungsten
- 151750 Needle holder Mathieu 20 cm, tungsten

#### KRUUSE quality, stainless steel:

151724	Needle holder Mathieu, 14 cm
151725	Needle holder Mathieu, 17 cm
151730	Needle holder Mathieu, 20 cm

#### European quality, stainless steel:

151720	Needle holder Mathieu, 17 cm
151755	Needle holder Mathieu, 20 cm

#### Standard quality, stainless steel:

151722	Needle holder Mathieu, 14 cm
151721	Needle holder Mathieu, 17 cm
151756	Needle holder Mathieu, 20 cm

#### Mathieu-Olsen

#### German top quality with tungsten carbide inserts, stainless steel:

151718 Needle holder Mathieu-Olsen, 14 cm, tungsten

- 151780 Needle holder Mathieu-Olsen ,16 cm, tungsten
- 151785 Needle holder Mathieu-Olsen, 20 cm, tungsten

#### KRUUSE quality, stainless steel:

151719 Needle holder Mathieu-Olsen, 17 cm, tungsten

#### Hegar Olsen

**German top quality with tungsten carbide inserts, stainless steel:** 151765 Needle holder Hegar Olsen, 14 cm, tungsten

#### KRUUSE quality, stainless steel:

151760 Needle holder Hegar Olsen, 14 cm

#### Standard quality, with tungsten carbide inserts, stainless steel:

151770 Needle holder Hegar Olsen, 20 cm, tungsten



#### Mayo Hegar

German top quality with tungsten carbide inserts, stainless steel:151713Needle holder Mayo Hegar, 13 cm, tungsten







JØRGEN KRUUSE A/S Havretoften 4 DK-5550 Langeskov

Denmark Tlf.: +45 72 14 14 14 Fax: +45 72 14 14 00

info@kruuse.com

KRUUSE UK LTD. 12 Sherburn Network Centre, Lancaster Close, Sherburn in Elmet, North Yorkshire, L525 6NS United Kingdom Phone: +44 01977 681523 Fax: +44 01977 683537 kruuse.uk@kruuse.com

### JØRGEN KRUUSE A/S INTERNATIONAL Havretoften 4

DK-5550 Langeskov Denmark Tel.: +45 72 14 15 16 Fax: +45 72 14 15 00 export@kruuse.com

# KRUUSE POLSKA SP. Z O.O UI. Knapowskiego 12/1 60-126 Poznan Poland Tel. +48 61 22 22 160 Fax. +48 61 22 22 161 kruuse.polska@kruuse.com

KRUUSE SVENSKA AB Tel: +46 (0)18 489 97 00 Fax: +46 (0)18 489 97 98 kruuse.svenska@kruuse.com KRUUSE NORGE AS Tlf: +47 64 90 75 00 Fax: +47 64 90 75 01 kruuse.norge@kruuse.com